Technical sheet :

# MRT 2660

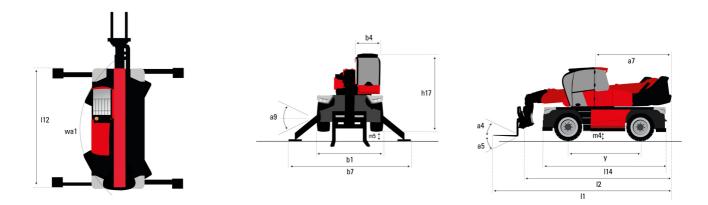
VISION +





	<b>MRT 2660</b> Crea	• • • • • • • • • • • • • • • • • • •
Capacities		Imperial
/ax. capacity		13228 lb
/ax. lifting height		85 ft
Max. outreach		71 ft 2 in
Veight and dimensions		
Overall length (with forks)	11	30 ft 5 in
ength to face of forks	12	26 ft 6 in
Overall width	b1	8 ft 2 in
Dverall height	h17	10 ft 2 in
Overall cab width	b4	3 ft 2 in
Ground clearance	m4	1 ft 3 in
Nheelbase	у	10 ft
Tilt-up angle	a4	12 °
Tilt-down angle	a5	110 °
Turret rotation		360 °
Overall weight		39683 lb
Forks length / width / section	l/e/s	47 in x 4 in x 2 in
Wheels		
Standard tyres		445/65 R22,5
Drive wheels (front / rear)		2/2
Steering mode		2 wheel steer, 4 wheel steer, Crab mode
Stabilisers		
Stabs Type		Telescopic Duplex
Controls with stabs		Stabs Commands Individual or Simultaneous
Engine		
Engine brand		Yanmar
Engine norm		Stage V / Tier 4
Engine model		4TN107FHT-6SMU1
I.C. Engine power rating / Power (kW)		156 Hp / 115 kW
Max. torque / Engine rotation (min)		444 ft/lbs @ 1500 mm
Number of cylinders - Capacity of cylinders		4 - 279 in <sup>3</sup>
Engine cooling system		Water cooled
Electric circuit		0.401
Number of batteries / Battery		2 x 12 V
Battery starting current		(EN)850 A
Engine/Battery		
Battery capacity		120 Ah
Transmission		
Transmission type		Hydrostatic with Speedshift
Gearbox / Number of gears (forward) / Number of gears (reverse)		Speedshift/2 / 2
Max. travel speed		25 mi/h
Drawbar pull		8600 daN
Parking brake		Automatic negative parking brake
Service brake		Oil-immersed multi-discs braking on front & re
		axles
Performances		
Gradeability (laden / unladen)		40.40 % / 45.50 %
Hydraulics		
Hydraulic pump type		Variable displacement pump
Hydraulic flow		49 US gpm
Hydraulic Pressure		5076 PSI
Tank capacities		
Engine oil		3 US gal
łydraulic oil		69 US gal
-uel tank		71 US gal
Diesel Exhaust fluid (AdBlue® type)		6 US gal
Noise and vibration		
Noise at driving position (LpA)		68 dB
Environmental noise (LwA)		108 dB
Vibration to whole hand/arm		< 2.50 m/s <sup>2</sup>
Miscellaneous		
		2 / 2
Steering wheels (front / rear)		
Steering wheels (front / rear) Controls Safety cab homologation		2 Joysticks Cabin ROPS - FOPS Level 2

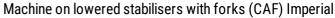
# MRT 2660 - Dimensional drawing

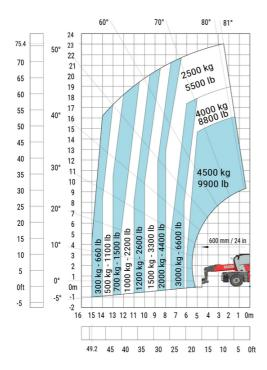


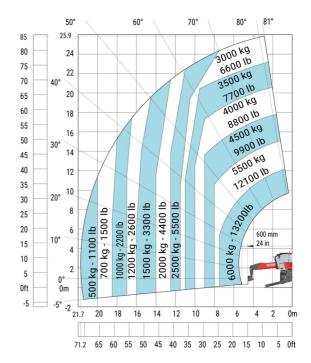
Other data		Imperial
Length of frame	114	18 ft 8 in
Wheelbase	у	10 ft
Ground clearance	m4	1 ft 3 in
Counterweight offset (turret at 90°)	а7	11 ft 1 in
Tilt-up angle	a4	12 °
Tilt-down angle	а5	110 °
Overall length at stabilisers	112	17 ft 5 in
External turning radius (over tyres)	Wa1	14 ft 8 in
Overall width with stabilisers extended	b7	19 ft
Overall height	h17	10 ft 2 in
Frame levelling corrector	a9	+/- 7 °
Ground clearance under front tires on stabilizers	m5	1 ft 5 in

# MRT 2660 - Load chart

### Machine on tyres with forks Imperial

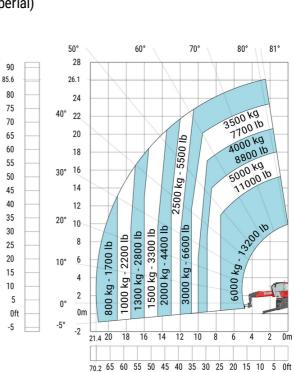


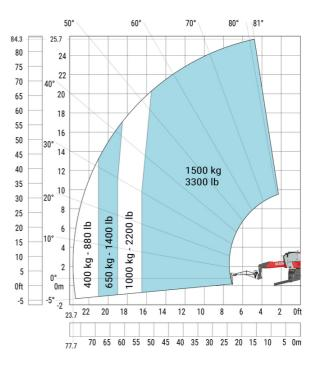




## Machine on lowered stabilisers with extensible jib with winch (Imperial)

Machine on lowered stabilisers with hook 6000 kg (Imperial)





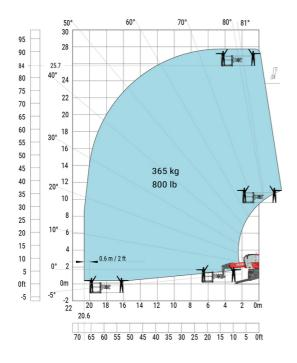
Machine on lowered stabilisers with 1500 kg jib with winch

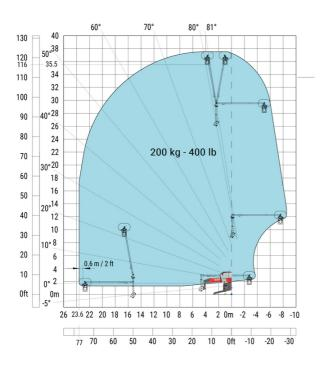
(Imperial)

# Machine on lowered stabilisers with winch 6000 kg (Imperial)

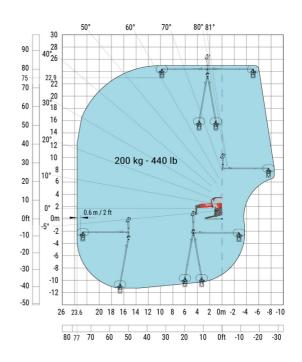
Machine on lowered stabilisers with 365 kg platform Imperial

Machine on lowered stabilisers with 1000 kg platform

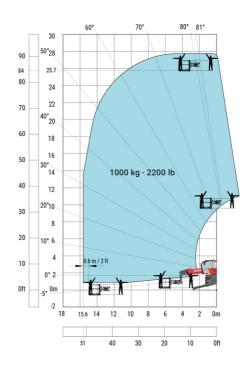




Machine on lowered stabilisers with 3D positive Imperial Machine on lowered stabilisers with 3D positive / negative Imperial



Imperial





Head Office B.P. 249 - 430 rue de l'Aubinière 44150 Ancenis Cedex - France Tel: +33 (0)2 40 09 10 11 - Fax: +33 (0)2 40 09 10 97 www.manitou.com



This publication provides a description of the configuration versions and options for Manitou products, which may differ for equipment. The equipment presented in this brochure may be part of a series, as an option, or it may not be available, depending on the versions. Manitou reserves the right, at any time and without notice, to amend the specifications described and represented. The specifications provided do not bind the manufacturer. For more details, please contact your Manitou agent. This is not a contractually binding document. The presentation of the products is not contractually binding. List of specifications non-exhaustive. The logos as well as the visual identity of the company are owned by Manitou and cannot be used without authorisation. All rights reserved. The photos and diagrams contained in this brochure are only provided for consultation and information purposes.

MANITOU BF SA - Limited company with board of directors - Share capital: 39,668,399 euros - 857 802 508 RCS Nantes